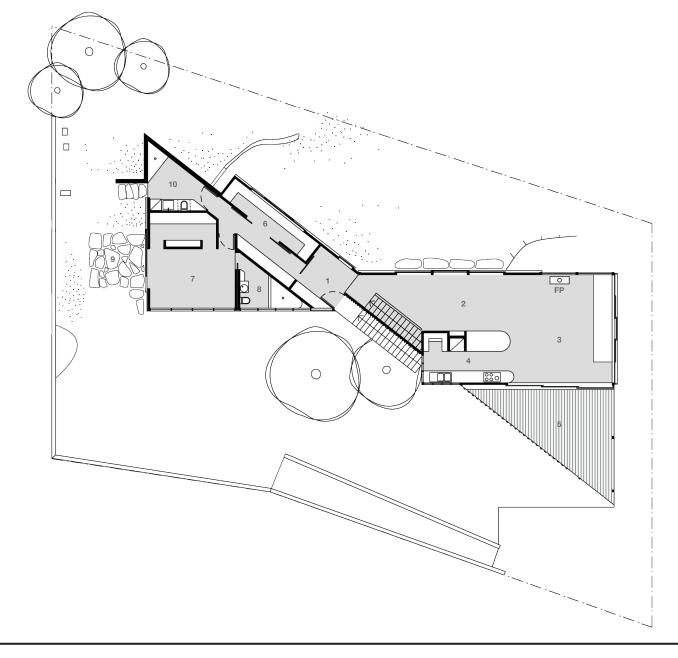
## Floorplan 1/2

UPPER LEVEL





# **Architect: Stutchbury and Pape Wedge House**

18 Beauty Drive, Whale Beach Sydney NSW 2107

### Completion: 2001 Design Architect: Peter Stutchbury

Project Architect: Marika Jarv Landscaping: Phoebe Pape Engineer: Professor Max Irvine Builder: Bryce Campbell

#### 3 Bedroom, Study, 3 Bath, 2 Car (garage) Internal area (approx.) 215 sq m (2,314 sq ft) (garage not inc.)

Deck area (approx.) 25 sq m (270 sq ft) Land area (approx.) 710 sq m (7,642 sq ft) Land Zoning: Residential

1 Entry 2 Dining

**3** Living

4 Kitchen

5 Deck 6 Study 7 Master Bedroom

8 Ensuite

9 Bedroom Terrace

10 Outdoor Bathroom/ Laundry 11 Family Room

12 Bathroom

**13** Bedroom [1]

14 Bedroom [2]

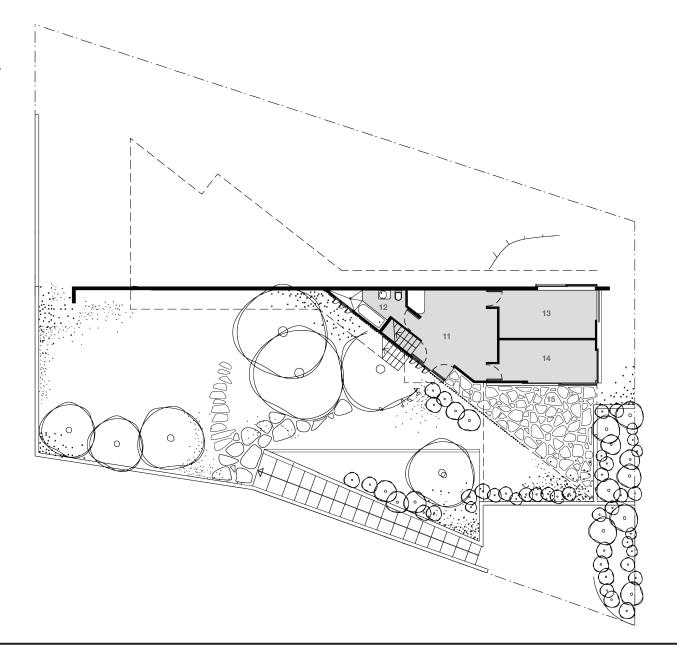
15 Lower Terrace

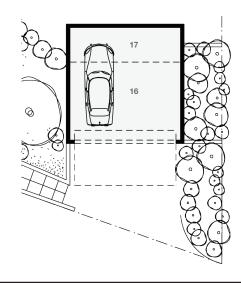
16 Garage 17 Store



## Floorplan 2/2

**GARAGE + LOWER LEVEL** 







# **Architect: Stutchbury and Pape Wedge House**

18 Beauty Drive, Whale Beach Sydney NSW 2107

### Completion: 2001 Design Architect: Peter Stutchbury

Project Architect: Marika Jarv Landscaping: Phoebe Pape Engineer: Professor Max Irvine Builder: Bryce Campbell

#### 3 Bedroom, Study, 3 Bath, 2 Car (garage) Internal area (approx.) 215 sq m (2,314 sq ft) (garage not inc.)

Deck area (approx.) 25 sq m (270 sq ft) Land area (approx.) 710 sq m (7,642 sq ft) Land Zoning: Residential

- 1 Entry 2 Dining
- **3** Living
- 4 Kitchen
- 5 Deck 6 Study
- 7 Master Bedroom
- 8 Ensuite
- 9 Bedroom Terrace
- 10 Outdoor Bathroom/ Laundry
- 11 Family Room
- 12 Bathroom

- **13** Bedroom [1]
- 14 Bedroom [2]
- 15 Lower Terrace
- 16 Garage
- 17 Store

